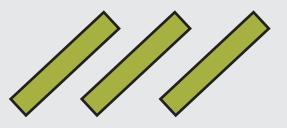
## Decorate yourself with dino food! Follow along to create a monkey puzzle tree necklace/



Final Product

## Materials Needed:

- Scissors
- 4 Plastic Straws
- String
- Green construction paper



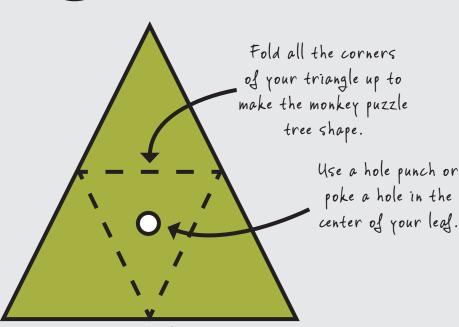
2

Cut 15 triangles from your strips,

Cut 3 inch strips from your green construction paper.

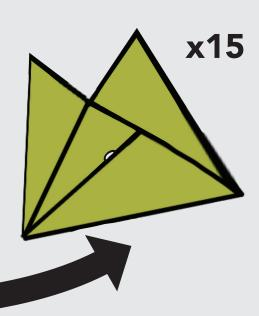
25

Punch or poke holes in the center of your triangles. Using the example below, fold the three corners of your triangles up to create your leaves.









## Fold 15 triangles



Cut your string to make a piece long enough to wear like a necklace.

Cut your straws in half and in half again making 16 pieces.

Tape one end of yout string to a surface and carefully string your necklace by alternating leaf then straw until you completely fill your necklace.

Tie your necklace to secure your pieces and wear it around your neck!



A A A x4

Straw

Leaf

Straw

Leaf

The monkey puzzle tree evolved over 200 million years ago. These living fossils were a common food for large sauropods. Their unique name came when someone once commented, "A monkey would be puzzled on how to climb that." The branches of these trees are tough, spiny and cover each other like scales. These thick leaves help protect the tree from being eaten by animals with softer palettes.